



11" 60W High Profile LED Light Bar - Spot Beam

#QVWL6V10S

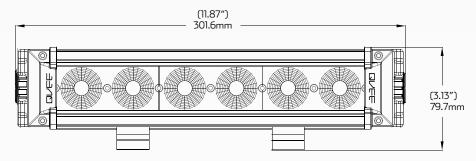
www.qvee.com.au



DESCRIPTION

The QVWL6V10S 60W light bar uses high intensity 10W CREE LED's.

Ideal for Mining, trucking or the serious 4WD enthusiast who'll be pushing the boundaries of lighting performance. Optional side leg mounting are available as an optional extra.

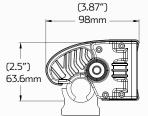





For optional side leg mounting order P/N QVWLEGS

ACCESSORIES

- 1x Waterproof Connector
- 1x Wiring Harness and Switch
- Channel Mounting







TECHNICAL SPECIFICATIONS

Voltage	• 9 - 48 Volt	Beam Coverage	• Spot Beam
IP Rating	• IP68 Rated	Colour Temperature	• 6000 K
Lumens Rating	• 5,400 Lumens - 60W	Accessories	1 x Waterproof Connector1 x Wiring Harness and SwitchChannel Mounting
LED Count	• 6 x 10W High Powered CREE LED's		
Lens Material	• Polycarbonate Lens		

BEAM COVERAGE

